

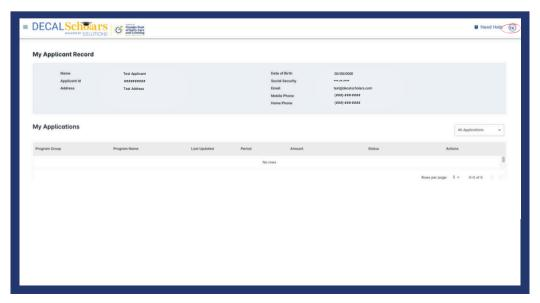
## Opt-in to Text Messaging

This document will guide you through opting in to text messaging, so you can receive application status updates from DECAL Scholars via text.

To begin, visit <u>decalscholars.com</u> and log in to your account. A guide to creating your account can be <u>found here</u>.



2 Once you're logged in, click on your initials on the top right corner of your dashboard.




## Opt-in to Text Messaging



A dropdown menu will appear when you click on your initials. Select "Communication."



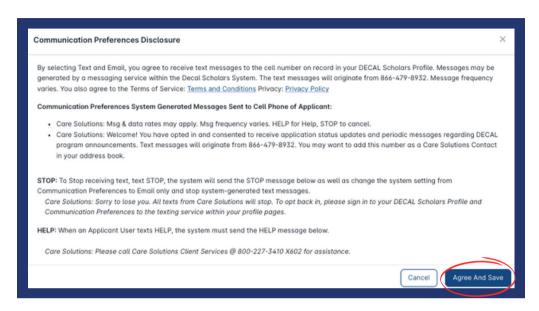
4 Select "Text and Email" from the options.



## Opt-in to Text Messaging



A pop-up confirmation screen will appear. Select the "Agree And Save" button.



A confirmation message will appear at the bottom right corner of your screen.



## Congratulations!

You have now opted in to text messaging. You can expect to receive status updates regarding your applications via text.